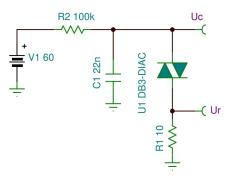

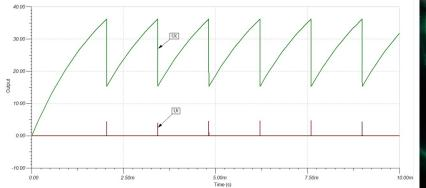
DB3 Diac Macro Model

Transient Characteristics:





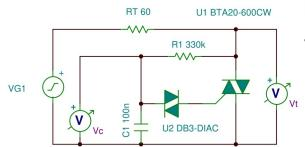
Model:







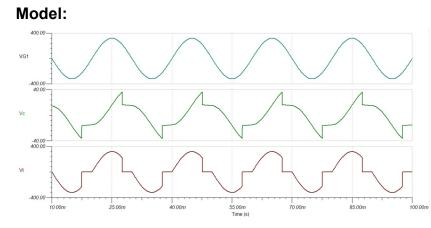
The typical structure of the DIAC-TRIAC combination used for smooth control of AC power:



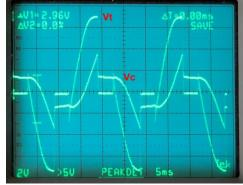
The R1 is used to control the applied voltage in both the half cycles .

Vg1= 230VAC Rload= 60Ω





Real circuit:



Zabb Csaba